

Self Priming Pump strong and durable for above and in-ground pools.



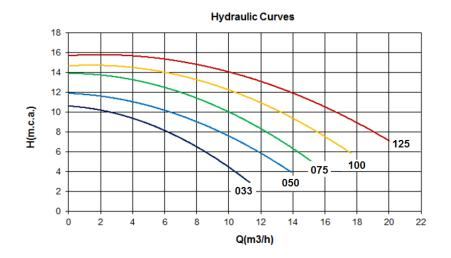
The **BOISE** pump is designed to work under a vast type of conditions. It doesn't matter the pool type it always works delivering the requested flow and pressure.

BOISE is built to be easy to operate including features just like, see-through lid for easy inspection and a large strainer extends time between cleanings. Motor materials are rustproof, stainless steel motor shaft and sealed bearings that never need lubrication. Its thermoplastic housing withstands extreme heat and resist corrosion.

- Available from 0,33Hp up to 1,25Hp in single phase.
- **BOISE** is easy to maintain, see-through lid, large strainer and easy-to-remove drain plugs for fast winterization these and other features make it an all around pump.
- All the material have been selected with a unique target that is make BOISE Strong and Durable.
- Every BOISE pump is performance and pressure tested prior to shipment to ensure superior quality.
- Other options like 316SS shaft for salted water, 230V and 60Hz motors and Thai/Australian/British connections are available. For further information please contact us.
- TUV GS Certified



TYPE	CODE	Model	Н	Flow	
IIFE	CODE	iviodei	m.w.c.	m3/h	
	71671	033	6	8,5	
230V 50HZ	71672	050	8	10,5	
SINGLE	71673	075	10	10,3	
PHASE	71674	100	12	10,5	
	71675	125	12	13,9	

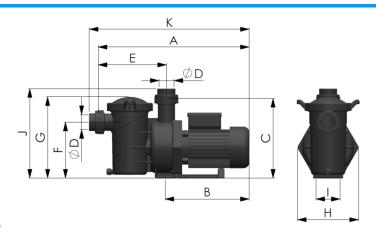




•We reserve the right to change all or part of the features of the articles or contents of this document, without prior notice.



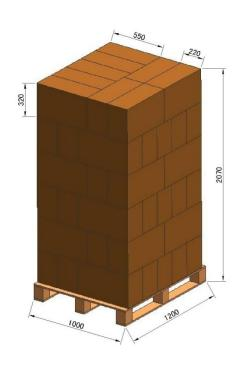
Self Priming Pump strong and durable for above and in-ground pools.



Dimensions

	CODE	MODEL	Α	В	С	E	F	G	Н	I	D	J	K	
	CODE	WODEL	(mm)											
0,1,0,5	71671	033	447	225	269	230,5	189	274	205	82	50	297	472	
	71672	050	470	248	269	230,5	189	274	205	82	50	297	495	
SINGLE	71673	075	490	268	269	230,5	189	274	205	82	50	297	515	
TTIAGE	71674	100	490	268	269	230,5	189	274	205	82	50	297	515	
	71675	125	500	278	269	230,5	189	274	205	82	50	297	525	





Logistics Information

	CODES	MODEL	BOX SIZE (cm)		(cm)	PALLET SIZE (*) (cm)			UNITS	20 FEET CONTAINER		40 FEET CONTAINER	
			а	b	С	а	b	С	PALLET	UNITS	PALLETS	UNITS	PALLETS
SINGLE PHASE	71671	033	55,0	32,0	22,0	120	100	15	54	594	11	1.188	22
	71672	050	55,0	32,0	22,0	120	100	15	54	594	11	1.188	22
	71673	075	55,0	32,0	22,0	120	100	15	54	594	11	1.188	22
	71674	100	55,0	32,0	22,0	120	100	15	54	594	11	1.188	22
	71675	125	55,0	32,0	22,0	120	100	15	54	594	11	1.188	22

^(*) Pallet is an option and is not included in the price of the pump

[•]We reserve the right to change all or part of the features of the articles or contents of this document, without prior notice.